RESEARCH



Open Access

The alcohol use disorders identification test (AUDIT): validation of a Nepali version for the detection of alcohol use disorders and hazardous drinking in medical settings

Bickram Pradhan^{1*}, François Chappuis², Dharanidhar Baral³, Prahlad Karki¹, Suman Rijal¹, Antoine Hadengue² and Pascal Gache⁴

Abstract

Background: Alcohol problems are a major health issue in Nepal and remain under diagnosed. Increase in consumption are due to many factors, including advertising, pricing and availability, but accurate information is lacking on the prevalence of current alcohol use disorders. The AUDIT (Alcohol Use Disorder Identification Test) questionnaire developed by WHO identifies individuals along the full spectrum of alcohol misuse and hence provides an opportunity for early intervention in non-specialty settings. This study aims to validate a Nepali version of AUDIT among patients attending a university hospital and assess the prevalence of alcohol use disorders along the full spectrum of alcohol misuse.

Methods: This cross-sectional study was conducted in patients attending the medicine out-patient department of a university hospital. DSM-IV diagnostic categories (alcohol abuse and alcohol dependence) were used as the gold standard to calculate the diagnostic parameters of the AUDIT. Hazardous drinking was defined as self reported consumption of \geq 21 standard drink units per week for males and \geq 14 standard drink units per week for females.

Results: A total of 1068 individuals successfully completed the study. According to DSM-IV, drinkers were classified as follows: No alcohol problem (n=562; 59.5%), alcohol abusers (n= 78; 8.3%) and alcohol dependent (n=304; 32.2%). The prevalence of hazardous drinker was 67.1%. The Nepali version of AUDIT is a reliable and valid screening tool to identify individuals with alcohol use disorders in the Nepalese population. AUDIT showed a good capacity to discriminate dependent patients (with AUDIT \geq 11 for both the gender) and hazardous drinkers (with AUDIT \geq 5 for males and \geq 4 for females). For alcohol dependence/abuse the cut off values was \geq 9 for both males and females.

Conclusion: The AUDIT questionnaire is a good screening instrument for detecting alcohol use disorders in patients attending a university hospital. This study also reveals a very high prevalence of alcohol use disorders in Nepal.

Keywords: Alcohol use disorder, AUDIT, SCID for DSM- IV

* Correspondence: bickram.p@gmail.com

¹Department of Internal Medicine, B.P Koirala Institute of Health Sciences, Dharan 56700, Nepal

Full list of author information is available at the end of the article



© 2012 Pradhan et al.; licensee BioMed Central Ltd. This is an Open Access article distributed under the terms of the Creative Commons Attribution License (http://creativecommons.org/licenses/by/2.0), which permits unrestricted use, distribution, and reproduction in any medium, provided the original work is properly cited.

Background

Alcohol use disorders (AUDs), which includes alcohol abuse and alcohol dependence are regarded as one of the most important public health problems [1,2]. AUDS are among the most prevalent mental disorders worldwide and rank high as a cause of disability burden in most regions of the world [3]. AUDs are less frequent, but still substantial in developing countries [4]. Nepal is a landlocked country in South Asia bordered by China and India with a population of approximately 30 million. Hinduism is practiced by a large majority of people in Nepal. Increase in alcohol consumption in this country is due to many factors which include advertising, affordability and availability. In most parts of the country liquor is freely available. The production of homemade form of alcohol for domestic use is allowed by the Liquor Control Act of Nepal, although much is sold in the market [5]. Types of traditional and local alcoholic beverages include country liquors (low quality alcohol made from molasses and produced in small distilleries), homemade liquors, Jand (made of rice), Chang (made of rice by a different method) and Raksi (home-brewed alcohol made out of rice, millet or barley). In rural Nepal, most traditional users of alcohol consume Jand as food. Locally produced alcoholic beverages tend to be cheap, which promotes accessibility and consumption.

Numerous studies have demonstrated that problem drinkers (hazardous drinking, alcohol abuse and alcohol dependence) can benefit from physician intervention [6], but lack of recognition of alcohol related problems by primary health care workers has been frequently reported [7,8]. Detection of alcohol abuse is particularly challenging in the busy out-patient and emergency departments. To identify patients with alcohol related problems in clinical and primary care settings, researchers have developed several screening questionnaires like CAGE and Michigan Alcoholism Screening Test (MAST). However CAGE identifies patient with alcohol problem but cannot distinguish between abuse and dependence. MAST contains 24 questions, which is not well suited in out-patient settings because of its length. In this context, the Alcohol Use Disorder Identification Test (AUDIT) was developed by the WHO [9]. Unlike other screening instruments, a definite advantage of the AUDIT is its capability to identify individuals along the full spectrum of problem drinking and hence providing an opportunity for early intervention in non-specialist settings [10,11]. The diagnostic performance of AUDIT has shown to be effective and compares favorably with other well known alcohol screening measurements [12-15]. AUDIT effectively identifies problem drinking in different countries and cultural groups [15-21]. Detection of AUDs, specifically alcohol abuse and dependence can be done in the busy out-patient departments by the AUDIT questionnaire, which allows early referral and intervention. Though it has been validated and found to be effective in different languages and cultural groups, it is yet to be adapted for use and validated in Nepal. The first validation of a Nepali version of AUDIT administered to a large sample of patients attending a university hospital in eastern Nepal is reported here. The reliability and diagnostic value of AUDIT was examined to identify individuals who meet DSM-IV criteria for alcohol dependence, alcohol dependence/abuse and the WHO definition of hazardous drinking.

Methods

Study site

The study was conducted at the B.P. Koirala Institute of Health Sciences (BPKIHS), which is a 700 bedded university hospital located in the terai plain of eastern Nepal.

Patients

The recruitment of patients took place in the out-patient department of internal medicine between 15 March and 15 September 2009. Every fifth new (first consultation) patient attending MOPD was included. Inclusion criteria were patients aged 18 to 65 years of age, residency in Nepal, good understanding of Nepali language and signature of the informed consent sheet. Exclusion criteria were patients having cognitive disorders that could prevent them from answering the questionnaire adequately or had been previously diagnosed as having alcoholism.

Description of the Nepali version of AUDIT

The 10-item AUDIT includes questions to assess alcohol intake (questions 1–3), alcohol dependence (questions 4–6) and alcohol-related problems (questions 7–10). Questions 1–8 are scored from 0 to 4, questions 9 and 10 are scored 0, 2 or 4, resulting in a maximum AUDIT score of 40. The English version of AUDIT was translated to Nepali by the following method. Two experts translated the original English questionnaire to Nepali. Two professional translators then independently translated the Nepali version back to English. Finally two investigators (BP and SR) discussed the differences and a consensus was reached for the final Nepali version.

Operational definitions and reference standards

Alcohol dependence/abuse was the term used to define patients with either alcohol abuse or dependence. The Structured clinical interview diagnosis (SCID) for DSM-IV (Diagnostic and Statistical Manual of Mental Disorders, Fourth Edition) was used as the reference standard (gold standard) for alcohol dependence and alcohol abuse. The SCID for DSM-IV Axis I Disorders (SCID-I) is a semi-structured interview for making the major DSM-IV Axis I diagnoses [22]. Responses were given on as alcohol abuse, alcohol dependence or absence of

problem. Categories are exclusive for each other. Hazardous drinking is defined as a quantity or pattern of alcohol consumption that places individuals at risk for adverse health events and is recognized by the WHO as a distinct disorder. It is defined as self reported consumption of ≥ 21 standard drink units (SDU) per week for males (equivalent to 210g ethanol), and ≥14 standard drink units per week (equivalent to 140g ethanol) for females [23]. One SDU amounts to 10g of pure ethanol [9,24]. Particular attention was devoted to quantify locally brewed beverages. Thus, several samples of locally brewed alcohols were analyzed for the alcohol concentration in the laboratory of the Hôpitaux Universitaires de Genève (Geneva University Hospitals) and the following results were obtained. Raksi 25%, Jand or Chhang 12% and Tongba 5.5%

Procedures

The Institutional ethical review board of the university approved the study protocol and informed consents were obtained from the participants after the aims and objectives of the study had been explained. Two study nurses were trained by an addiction specialist from Switzerland (PG). Immediately after the patient agreed to participate and signed the informed consent, one nurse carried out the first stage interview. This consisted of helping the participants complete a self-report Nepali version of AUDIT questionnaire, demographic and clinical information. Later, the other study nurse, who was blinded to the results of the initial questionnaire, interviewed each participant about alcohol issues using SCID for DSM-IV. Interviewers also quantified alcohol intake of a typical week of the previous month.

Patients were asked in details about number of drinking days and the amount of alcohol consumed in the previous week. For assessment of alcohol intake colored photographs of different types of glasses and special type of containers used for consumption of locally brewed alcoholic beverages were used. If this week was untypicalto think about what they would drink on each day of a typical week. Then they were asked "Are there any days where you drunk more?" Alcohol consumption was measured by assessing quantity and frequency of alcohol use. Units of alcohol consumed per week were calculated by multiplying number of drinking days by unit of alcohol consumed per day and modified for extra drinks if required. Finally, patients were classified into three categories: no alcohol problem (abstinent or low-risk drinker), alcohol abuse (DSM-IV), or alcohol dependence (DSM-IV). The patients were also classified as hazardous drinkers with a self reported consumption of \geq 21 SDU per week for males and \geq 14 SDU per week for females. A pilot study was initially carried out in 50 patients to test logistics and provide additional training to the two study nurses. The results of the pilot phase were not included in the analysis.

Data analysis

The internal consistency of the AUDIT was estimated by using Cronbach's α test. Cronbach's α is a statistic calculated from the pair wise correlations between items. Internal consistency ranges between zero and one. A commonly-accepted rule of thumb is that an α of 0.6-0.7 indicates acceptable reliability, and 0.8 or higher indicates good reliability. High reliabilities (0.95 or higher) are not necessarily desirable, as this indicates that the items may be entirely redundant. The diagnostic parameters (sensitivity, specificity, positive and negative predictive values) of the AUDIT were separately calculated for alcohol dependence, alcohol dependence/abuse and hazardous drinking. DSM-IV diagnoses (alcohol abuse and dependence) and self reported alcohol consumption (hazardous drinking) were used as reference standard. Using SPSS 10.0 software, receiver operator characteristics (ROC) curves on the basis of a continuum of all possible values of total AUDIT scores were constructed. From the ROC curves the area under the curve (AUC) was used to assess the diagnostic capacity of the AUDIT. To assess criterion-related validity, sensitivity and specificity indices as well as the area under the receiver operating characteristic (ROC) curve were calculated. The best cut-off value was the one that maximized the sum of sensitivity and specificity. ROC curve allows the exploration of the entire range of sensitivities and specificities at each possible AUDIT cutoff score by showing sensitivity at the y axis and (1- specificity) at the y axis. Values of this area range from 0.5 to 1. A value of 1 indicates that the instrument gives a perfect discrimination between case and noncase, and a value of 0.5 implies an ability to discriminate no better than chance [25].

Results

Socio-demographic and alcohol-related data

1500 patients were assessed for eligibility, out of which 391 were excluded for various reasons (264 patients were above 65 years of age, 65 patients refused to participate, 43 had insufficient understanding of Nepali language and 19 were transferred to emergency ward)). Further 41 patients with incomplete file were excluded from the analysis. A total of 1068 individuals with age ranging from 18 to 65 years completed the evaluation and 124 of them were life time abstainers. The sociodemographic characteristics, alcohol consumption and alcohol-related diagnosis of the 944 patients with current alcohol consumption are presented in Table 1. There was a slight predominance of males (55%). The age was similar in both the sexes with mean age of 47.9 ± 11.8 in males and 47.5 ± 11.9 in females. 95.02% were married and Hinduism was the most prevalent religion (82.3%). Two-third of alcohol consumers were found to be daily drinkers. The AUDIT scores ranged from 0 to 38 with a median of 6. The median unit of alcohol consumed per week was similar for both males and females (28.4 and 28.0). According to DSM-IV, drinkers were classified as absence of alcohol problem (n=562; 59.5%), alcohol abuse (n=78; 8.3%) alcohol dependence (n=304; 32.2%) and alcohol abuse/ dependence (n=382; 40.5%). The prevalence of hazardous drinking was found to be 67.1%.

Internal consistency of the AUDIT

Cronbach's alpha coefficient for the AUDIT was 0.82, which indicate that the internal consistency level of the

AUDIT was good. The inter item correlations were ≥ 0.6 in all questions except in question 3.

Diagnostic validation of the AUDIT

Figures 1 and 2 shows the ROC curves for the AUDIT by using DSM-IV criteria and Figure 3 by using WHO criteria for hazardous drinking for males and females separately. It was associated with AUCs of 0.80 or higher when using either DSM-IV as the gold standard or WHO criteria, suggesting that they performed well as screening measure. The AUC for dependence (Figure 1) was 0.93 (95% CI: 0.90- 0.95) for males and 0.94 (95% CI: 0.92- 0.96) for females whereas for alcohol dependence / abuse (Figure 2) it was 0.99 (95% CI: 0.97- 0.99) for males and 0.97 (95% CI: 0.96- 0.99) for females. The AUC (Figure 3) for hazardous drinkers was 0.80 (95% CI: 0.76- 0.84) for males and 0.89 (95% CI: 0.86- 0.92) for females. Tables 2 and 3 shows the different cut-off values of sensitivity and

Table 1 Socio-demographic	characteristics and alcoh	ol diagnostic classification
rable i socio-demographic	characteristics and alcor	

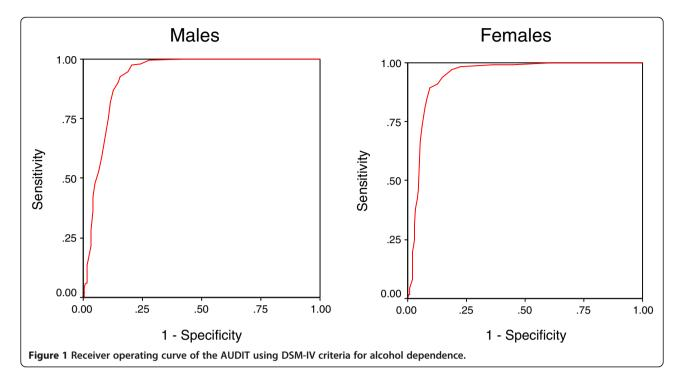
	Total (n= 944)	Male (n=497)	Female (n= 447)
Age (mean ± SD)	47.7 ± 11.9	47.9 ± 11.8	47.5 ± 11.9
Marital status			
Married	897(95.02%)	469(94.4%)	428(95.8%)
Unmarried	32(3.4%)	23(4.6%)	9(2.01%)
Widowed/ divorced	15(1.6%)	7(1.4%)	8(1.8%)
Religion			
Hindu	777(82.3%)	412(82.9%)	365(81.7%)
Buddhist	165(17.5%)	83(16.7%)	82(18.3%)
Muslim	2(0.2%)	2(0.4%)	0
Occupation			
Housewife	221(23.4%)	0	221(49.5%)
Farmer	186(19.7%)	186(37.4%)	0
Unskilled worker	167(17.7%)	76(15.3%)	91(20.4%)
Student	75(7.9%)	35(7.1%)	40(8.9)
Military	58(6.1%)	58(11.7%)	0
Skilled worker	22(2.3%)	22(4.4%)	0
Government service	25(2.7%)	13 (2.6%)	12(2.7%)
Business	15(1.6%)	15(3.02%)	0
Unemployed	175(18.5%)	92(18.5%)	83(18.6%)
AUDIT score: median(IQR)	6(3–15)	7(4–16)	5(3–11)
Alcohol Intake in units/week: median (IQR)	28.0(14.0-52.9)	28.4(14.0-51.8)	28.0(14.0-53.9)
DSM IV classification:			
Abuse	78(8.3%)	50(10.1%)	28(6.3%)
Dependence	304(32.2%)	191(38.4%)	113(25.3%)
Dependence/abuse	382(40.5%)	241(48.5%)	141(31.5%)
Hazardous drinking*	633(67.1%)	293(58.9%)	340(76.1%)

* \geq 21 units/week in males, \geq 14 units/week in females.

SD= standard deviation.

IQR= inter quartile range.



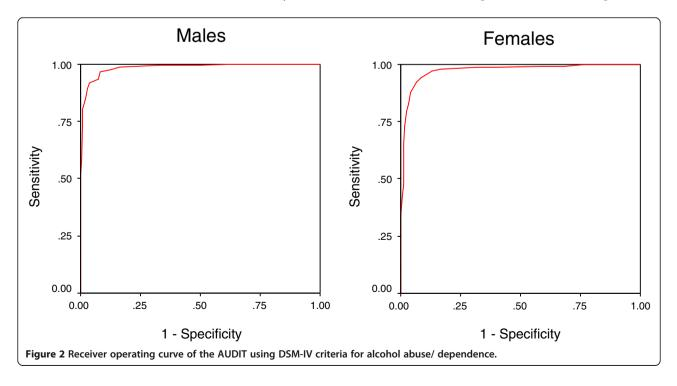


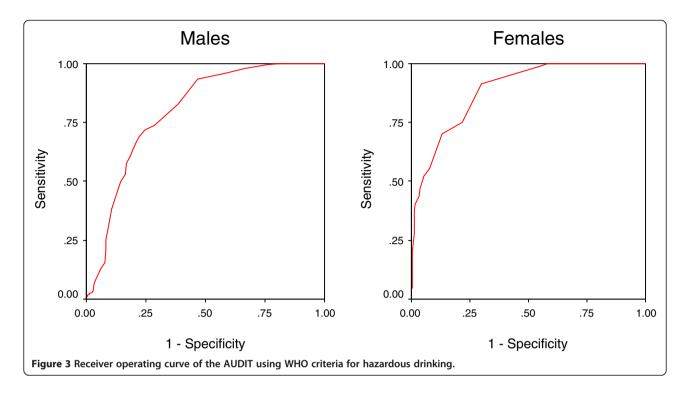
specificity according to the criteria used. For dependence, results suggest optimal cut-offs ≥ 11 for both men and women (males: sensitivity 92.7, specificity 84.4, PPV 76.3, NPV 95.5. Females: sensitivity 89.4, specificity 90.5, PPV 72.1, NPV 96.9). For all alcohol use disorders (alcohol dependence/abuse), the best cut-off score was ≥ 9 for both genders, males (sensitivity 96.7%, specificity 91.7%, PPV 90.3% and NPV 97.2%) and females (sensitivity 94.3%,

specificity 91.4%, PPV 80.1% and NPV 97.8%) For hazardous drinking, the most efficient cut-off values are ≥ 5 for males and ≥ 4 for females with sensitivity of 93.7 and 91.5 respectively.

Discussion

The first diagnostic evaluation and validation of the AUDIT for alcohol dependence, alcohol dependence/





abuse and hazardous drinking in Nepalese language has been reported here. The feasibility of using the AUDIT in the busy out-patient setting by successfully screening 1068 patients has been demonstrated. The prevalence of alcohol dependence and alcohol abuse/ dependence was 32.2% and 40.5% respectively. The prevalence of alcohol dependence was very high in this study. Several epidemiological studies have estimated a higher prevalence of AUDs in medical settings than in the general population [26,27]. Namely, lifetime prevalence of alcohol abuse or dependence has been identified in ~10% of the general population and in 16–36% of outpatients [27]. In a previous study using the CAGE questionnaire Jhingan et al. reported the prevalence of alcohol dependence in Nepal to be 25.8% [5].

AUDIT has demonstrated a high degree of internal consistency over a broad range of diverse settings. In a reliability generalization analysis of studies that appeared in 2000 or before, Shields and Caruso calculated a median reliability coefficient of 0.81, ranging from 0.59 to 0.91 [28]. In a more recent review of 18 studies published since 2002, Reinert and Allen found comparable results with a median reliability coefficient of 0.83, ranging from 0.75 to 0.97 [29]. The Cronbach's coefficient of 0.82 found in this study is therefore consistent with previous findings.

Although cultural differences may have significantly influenced the cut-off points, it is confirmed by the current study that the Nepali version of AUDIT can be used as a reliable and valid screening tool for alcohol dependence and alcohol dependence/abuse. However the diagnostic performance for identifying hazardous drinking is weaker. The best diagnostic cut-off score for dependence was ≥ 11 in both males and females, with high NPV (>95% in both sexes) and moderate PPV (76.3% in males and 72.1% in females). Sensitivity and specificity estimates were comparable to those found in studies done in Switzerland where the diagnostic cut-off scores for dependence ranged from 10 to 13 [30]. Tsai et al. reported the same cut-off score (≥ 11) for diagnosing alcohol dependence among hospitalized Chinese patients [31]. Guo et al. performed an epidemiological survey in a Tibetan population and found AUDIT cut-off scores of 10 and 13 as best diagnostic discriminators for diagnosing alcohol abuse and alcohol dependence, respectively, with sensitivity and specificity estimates >0.84 [21]. Gache et al. conducted a cross-sectional study in three French speaking areas and recommended a cut-off score of ≥ 13 for the detection of alcohol dependence [18]. These findings are in contrast to the recommendations of the developers of AUDIT, who had set cut-off scores >19 for identifying alcohol dependence [32].

In this study, for alcohol abuse/ dependence the best cut off value was ≥ 9 for both males and females. Similar values (≥ 10 for alcohol dependence/abuse) were found by Guo et al. using the Chinese version of the AUDIT in Tibet [21]. However these values are higher than found by Gache et al. in the French version where they found cut-off values of ≥ 6 for men and ≥ 5 for women [18]. The sensitivity of the AUDIT was much higher in Nepal

	AUDIT Score	Sensitivity	Specificity	PPV	NPV
Dependence Males (n=544)	≥9	97.4	79.6	72.1	98.3
	≥10	94.8	81.3	73.3	96.6
	≥11	92.7	84.4	76.3	95.5
	≥12	90.1	85.3	76.8	94.1
	≥13	86.9	87.3	78.7	92.5
	≥14	82.2	88.7	79.7	90.2
	≥15	75.4	89.2	79.1	87.0
Dependence Females (n=524)	≥9	93.8	85.4	63.9	98.0
	≥10	91.2	87.3	66.5	97.3
	≥11	89.4	90.5	72.1	96.9
	≥12	85.0	91.7	73.8	95.7
	≥13	81.4	92.7	75.4	94.8
	≥14	73.5	93.7	76.1	92.8
	≥15	66.4	94.6	77.3	91.1
Alcohol abuse/ dependence Males (n= 544)	≥4	99.8	38.6	56.4	99.8
	≥5	99.6	55.8	64.2	99.4
	≥6	99.6	67.0	70.6	99.5
	≥7	98.8	83.5	82.6	98.8
	≥8	97.5	87.8	86.4	97.8
	≥9	96.7	91.7	90.3	97.2
	≥10	93.4	92.7	91.1	94.6
	≥11	91.7	96.4	95.3	93.6
	≥12	89.2	97.0	96.0	91.9
	≥13	85.1	98.0	97.2	89.2
	≥14	80.5	99.0	98.5	86.5
	≥15	74.3	99.0	98.4	82.9
Alcohol abuse/ dependence Females (n= 524)	≥4	99.3	41.0	38.3	99.4
	≥5	98.6	59.3	47.1	99.1
	≥6	98.6	68.1	53.3	99.2
	≥7	97.9	83.0	68.0	99.1
	≥8	97.2	86.7	72.9	98.8
	≥9	94.3	91.4	80.1	97.8
	≥10	92.2	93.5	83.9	97.0
	≥11	87.9	95.8	88.6	95.6
	≥12	83.0	96.6	90.0	93.9
	≥13	79.4	97.4	91.8	92.8
	≥14	73.0	98.4	94.5	90.8
	≥15	65.2	98.7	94.8	88.5

Table 2 Diagnostic properties of AUDIT for alcohol dependence and alcohol abuse/ dependence

(96.7% for males and 94.37% for females) than in France (76.7% for males and 78.7% for females though the specificity was found to be similar.

Diagnostic studies focusing on hazardous drinking are barely comparable because the criteria used to define hazardous drinking vary considerably. For example, the SDU amounts to 8g of pure ethanol in United Kingdom and 14g in the USA. In this study, we used the WHO definition of 10g ethanol per SDU. The diagnostic performance of the AUDIT for hazardous drinking is shown by AUC in Figure 3. The best cut-off score was \geq 5 for males and \geq 4 for females. For AUDIT, the reported cut-

	Audit Score	Sensitivity	Specificity	PPV	NPV
Males (n= 544), Alcohol intake 21 units/week	4	95.9	41.8	65.8	89.7
	5	93.7	53.4	68.7	78.8
	6	82.9	61.4	71.5	75.5
	7	73.7	71.3	75.0	69.9
	8	71.7	75.3	77.2	69.5
	9	68.9	77.7	78.3	68.2
Females (n= 524),Alcohol intake 14 units / week	4	91.5	70.1	85.0	81.6
	5	75.0	78.3	86.4	62.9
	6	69.7	87.0	90.8	60.8
	7	55.6	92.4	93.1	53.0
	8	52.4	94.6	94.7	51.8
	9	46.8	96.2	95.8	49.4

Table 3 Diagnostic properties of AUDIT according to alcohol intake in standard units per week

off for hazardous drinking has ranged from ≥ 4 in a family practice center [33] to ≥ 10 in hospital in-patients and out-patients who volunteered for the study [34] with other values in between these extremes. Other studies recommended cut-off scores below the standard value of 8 to screen for alcohol-problems of lower intensity than alcohol dependence or abuse. Three of these investigations, which were conducted in primary care or general practice settings determined that the best cut-off scores to identify both hazardous and harmful use was 5 in women and 5-7 in men with sensitivity and specificity estimates ranging from 73 to 96% and 88 to 96%, respectively [18,35,36]. In a general population sample, Rumpf et al. proposed the use of a cut-off score of 5 as optimal for identifying hazardous drinking (sensitivity: 77%; specificity: 80%) [37]. A slightly higher cut-off score of 6 was suggested by Kokotailo et al. for detecting hazardous drinking among U.S. college students (sensitivity: 91%; specificity: 60%) [38].

According to findings of this study the following AUDIT scores can be recommended. For males: 0-4 no problem, 5-10 hazardous drinking, ≥ 11 alcohol dependence. For females: 0-3 no problem, 4-10 hazardous drinking, ≥ 11 alcohol dependence.

This study has some limitations. First, the external validity of the findings is limited since our study patients were attending an out-patient department of a university hospital. Secondly, patients may under- or over-report alcohol consumption. Miss-reporting was minimized by including all types of glasses and containers used locally for consumption of alcoholic beverages, and by asking patients several times about the exact frequency and volume consumed., Third, our study population consisted of out-patients attending a tertiary-level care hospital in Nepal, so the results may differ somewhat in other clinical settings like primary care centre and community hospitals. Despite these limitations, this study shows that the use of Nepali version of AUDIT is feasible and can be used reliably in the busy out-patient setting for screening of hazardous drinking and alcohol dependence. Our findings also indicate that commonly used cut-off scores for adults must be lowered when AUDIT is used among the Nepalese population as compared to the cut-off points of \geq 19 for alcohol dependence and 8– 15 for hazardous drinking recommended by the developers of AUDIT [30].

Conclusions

This study reveals high prevalence of alcohol use disorders and hazardous drinking in Nepal. The Nepali version of AUDIT can be used as a reliable and valid tool for early detection and diagnosis of individuals with AUDs in a busy clinical setting with a cut-off of ≥ 11 for alcohol dependence, ≥ 9 for all alcohol use disorders for both genders. For hazardous drinking, a cut-off score of ≥ 5 and ≥ 4 are recommended for males and females respectively. It is clear that there is an urgent need to formulate a policy for alcohol abuse in the country, taking into account the findings of this study.

Competing interests

The other authors have no competing interests to declare.

Authors' contributions

BP led the study design, data collection, analysis and drafting of the manuscript. FC, PG and AH participated in analysis, interpretation, and manuscript revisions. DDB participated in data analysis and provided statistical consultation.PK and SR participated in data collection and manuscript revision. All authors read and approved the final manuscript

Acknowledgements

This research was funded by the project grant from Geneva University Hospital, Switzerland. The authors are grateful to Prof Somya Bhattacharya and Prof. Asim Das for their helpful suggestions and comments on this manuscript.

Author details

¹Department of Internal Medicine, B.P. Koirala Institute of Health Sciences, Dharan 56700, Nepal. ²Division of International and Humanitarian Medicine, Geneva University Hospitals, Rue Gabrielle-Perret-Gentil 4, 1211, Geneva 14, Switzerland. ³School of Public health, B.P Koirala Institute of Health Sciences, Dharan 56700, Nepal. ⁴Rue des deux-ponts 20, Geneva 1205, Switzerland.

Received: 11 April 2012 Accepted: 1 October 2012 Published: 5 October 2012

References

- Saitz R: Clinical practice: Unhealthy alcohol use. N Eng J Med 2005, 352(6):596–607.
- Room R, Babor T, Rehm J: Alcohol and public health. Lancet 2005, 365:519–530.
- The World Health Report: World Health Organization. Geneva: Switzerland; 2001.
- Saxena S: Alcohol, Europe, and developing countries. Addiction 1997, 92(suppl 1):43–48.
- Jhingan HP, Shyangwa P, Sharma A, Prasad KM, Khandelwal SK: Prevalence of alcohol dependence in a town in Nepal as assessed by CAGE guestionnaire. Addiction 2003, 98(3):339–343.
- 6. Buchsbaum D: Effectiveness of treatment in general medicine patients with drinking problem. Alcohol Health Res World 1994, 18:140–145.
- Reid AL, Webb GR, Hennrikus D, Fahey P, Sanson-Fischer RW: Detection of patients with high alcohol intake by general practitioners. *BMJ* 1986, 293:735–737.
- Conigliaro J, Lofgren RP, Hanusa BH: Screening for problem drinking. J Gen Intern Med 1998, 13:251–256.
- Saunders JB, Aasland OG, Babor TF, DeLaFuente JR, Grant M: Development of the Alcohol Use Disorders Identification Test (AUDIT): WHO collaborative project on early detection of persons with harmful alcohol consumption II. Addiction 1993, 88:791–804.
- 10. Senft RA, Polen MR, Freeborn DK, Hollis JF: Brief intervention in a primary care setting for hazardous drinkers. *Am J Prev Med* 1997, **13**:464–470.
- Babor TF, Higgins-Biddle JC: Brief Intervention for Hazardous and Harmful Drinking: a Manual for Use in Primary Care. Geneva: World Health Organization; 2001.
- 12. Reinert DF, Allen JP: The Alcohol Use Disorders Identification Test (AUDIT): a review of recent research. *Alcohol Clin Exp Res* 2002, **26**:272–279.
- Allen JP, Litten RZ, Fertig JB, Babor T: Review of research on the Alcohol Use Disorders Identification Test (AUDIT). Alcohol Clin Exp Res 1997, 21:613–619.
- Allen JP, Reinert DF, Volk RJ: The alcohol use disorders identification test: an aid to recognition of alcohol problems in primary care patients. *Prev Med* 2001, 33:428–433.
- Fiellin DA, Reid MC, O'Connor PG: Screening for alcohol problems in primary care: a systematic review. Arch Intern Med 2000, 160:1977–1989.
- Lapham SC, Skipper BJ, Brown P, Chadbunchachai W, Suriyawongpaisal P, Paisarnsilp S: Prevalence of alcohol use disorders among emergency room patients in Thailand. *Addiction* 1998, 93:1231–1239.
- Babor TF, Higgins-Biddle JC, Saunders JB, Monteiro MG: AUDIT: The Alcohol Use Disorders Identification Test: guidelines for use in primary health care. Geneva: World Health Organization. Department of Mental Health and Substance Dependence; 2001. second edition, MSD /MSB/01.6a.
- Gache P, Michaud P, Landry U, Accietto C, Arfaoui S, Wenger O, et al: The Alcohol Use Disorders Identification Test (AUDIT) as a screening tool for excessive drinking in primary care: reliability and validity of a French version. Alcohol Clin Exp Res 2005, 29:2001–2007.
- Lima CT, Freire AC, Silva AP, Teixeira RM, Farrell M, Prince M: Concurrent and construct validity of the audit in an urban Brazilian sample. *Alcohol Alcohol* 2005, 40:584–589.
- Ronald AK, Mieke D, Sandra K, Ulrike G, Kim B: A Comparison of the Alcohol Use Disorder Identification Test (AUDIT) in general population surveys in nine European countries. *Alcohol Alcohol 2006*, 41:119–125.
- Guo W, Lanzi G, Luobu O, Ma X, Zhen P, Ji Y, et al: An epidemiological survey of alcohol use disorders in a Tibetan population. *Psychiatry Res* 2008, 159(1–2):56–66.
- First MB, Gibbon M, Spitzer RL, Williams JBW: User Guide for the Structured Clinical Interview for DSM-IV-TR Axis I Disorders—Research Version (SCID-I for DSM-IV-TR, February 2001 Revision). New York: Biometrics Research; 2001.
- 23. Piccinelli M, Tessari E, Bortolomasi M, Piasere O, Semenzin M, Garzotto N, et al: Efficacy of the alcohol use disorders identification test as a

screening tool for hazardous alcohol intake and related disorders in primary care: a validity study. *BMJ* 1997, **314**:420–424.

- Rodri'guez-Martos A, Gual A, Llopis J: La unidad de bebida esta'ndar como registro simplificado del consumo de bebidas alcoho' licas y su determinacio'n en Espan"a. [The standard drink unit as a simplified register of alcohol consumption and its identification in Spain.]. *Med Cli'n (Barc)* 1999, 112:446–450.
- Hajian-Tilaki KO, Hanley JA, Joseph L, et al: A comparison of parametric and nonparametric approaches to ROC analysis of quantitative diagnostic tests. *Med Decis Making* 1997, 17:94–102.
- Allen JA, Maisto SA, O'Connors GJ: Self-report screening tests for alcohol problems in primary care. Arch Intern Med 1995, 155:1726–1730.
- O'Connor PG, Schottenfeld RS: Patients with alcohol problems. N Engl J Med 1998, 338:592–602.
- Shields AL, Caruso JC: Reliability generalization of the Alcohol Use Disorders Identification Test. Educ Psychol Meas 2003, 63:404–413.
- Reinert DF, Allen JP: The Alcohol Use Disorders Identification Test: an update of research findings. *Alcohol Clin Exp Res* 2007, 31(2):185–199.
- Daeppen JB, Yersin B, Landry U, Pecoud A, Decrey H: Reliability and validity of the Alcohol Use Disorders Identification Test (AUDIT) imbedded within a general health risk screening questionnaire: Results of a Survey in 332 Primary Care Patients. *Alcohol Clin Exp Res* 2000, 24:659–665.
- Tsai MC, Tsai YF, Chen CY, Liu CY: Alcohol Use Disorders Identification Test (AUDIT): establishment of cut-off scores in a hospitalized Chinese population. Alcohol Clin Exp Res 2005, 29:53–57.
- Babor TF, DeLaFuentes JR, Saunders J, Grant M, AUDIT: The Alcohol Use Disorders Identification Test: guidelines for use in primary health care. World Health Organ 1992, PSA/92.4:1–30.
- Volk RJ, Steinbauer JR, Cantor SB, Holzer CE 3rd: The alcohol use disorders identification test (AUDIT) as a screen for at-risk drinking in primary care patients of different racial/ethnic backgrounds. Addiction 1997, 92:197–206.
- Bohn MJ, Babor TF, Kranzler HR: The Alcohol Use Disorders Identification Test (AUDIT): validation of a screening instrument for use in medical settings. J Stud Alcohol 1995, 56:423–432.
- Dybek I, Bischof G, Grothues J, Reinhardt S, Meyer C, Hapke U, *et al*: The reliability and validity of the Alcohol Use Disorders Identification Test (AUDIT) in a German general practice population sample. *J Stud Alcohol* 2006, 67:473–481.
- Gual A, Segura L, Montserrat C, Heather N, Colom J: AUDIT-3 and AUDIT-4: effectiveness of two short forms of the Alcohol Use Disorders Identification Test. Alcohol Alcohol 2002, 37:591–596.
- Rumpf H, Hapke U, Meyer C, John U: Screening for alcohol use disorders and at-risk drinking in the general population: psychometric performance of three questionnaires. *Alcohol Alcohol 2002*, 37:261–268.
- Kokotailo PK, Egan J, Gangnon R, Brown D, Mundt M, Fleming M: Validity of the Alcohol Use Disorders Identification Test in college students. *Alcohol Clin Exp Res* 2004, 28:914–919.

doi:10.1186/1747-597X-7-42

Cite this article as: Pradhan *et al.*: The alcohol use disorders identification test (AUDIT): validation of a Nepali version for the detection of alcohol use disorders and hazardous drinking in medical settings. *Substance Abuse Treatment, Prevention, and Policy* 2012 **7**:42.

Submit your next manuscript to BioMed Central and take full advantage of:

- Convenient online submission
- Thorough peer review
- No space constraints or color figure charges
- Immediate publication on acceptance
- Inclusion in PubMed, CAS, Scopus and Google Scholar
- Research which is freely available for redistribution

) **BioMed** Central

Submit your manuscript at www.biomedcentral.com/submit